

Operational and market update Q12019



Q1 2019 reporting delayed to June 5 due the cyber attack

- The original Q1 2019 reporting date (April 30, 2019) has been delayed to June 5, 2019, due to the cyber attack impacting the availability of certain systems and data
 - The revised date is conditional upon the planned timeline for restoring operational and reporting systems
- This update contains certain operational and market information available so far for Q1 2019
- Further key financial and operational data will be released on June 5, together with the first quarter report

First quarter highlights

- Hilde Merete Aasheim appointed new CEO, effective May 8
- Financial impact of cyber attack estimated to be NOK 400-450 million in the first quarter
- Alunorte and Ministerio Publico with joint petition to lift production embargo
- Successful placement of EUR 800 million in eurobonds
- Agreement reached with DoJ in an investigation of events dating back prior to 2015, into an Extruded Solutions plant in the U.S.
- Extruded Solutions acquires two companies within building systems segment
- 2019 global primary market expected in deficit, continued macro uncertainty



Cyber attack on Hydro's worldwide organization



High-level timeline of events

 Attackers gain access to IT-network Move through and up hierarchy 	 Encryption attack launched Detected through unusual server activity just after midnight CET on 19 March 	 Focus on containing and neutralizing attack All servers and PCs disconnected throughout Hydro's global organization Work-arounds/manual procedures established Alternative internal and external communication channels established 	 Containment verified and work started to establish overview of impact Production increased and stabilized through work- arounds/manual procedures Starting recovery process, based on safety first and business priorities 	 Recovery implementation Gradually reconnecting network "safe zone" based on safety first and business priorities 	 Firefighting stage completed Systematic recovery process on-going
		Cooperation established with relevant authorities			
	March 19	March 19-20	First two weeks	Early April	Mid April

Status update cyber attack

- Overall impact for Q1 estimated at NOK 400-450 million
 - Extruded Solutions NOK 300-350 million
- Operational status business areas
 - Energy: Production running as normal
 - Bauxite & Alumina: Production running as normal
 - Primary Metal: Production running as normal, with higher degree of manual operations
 - Rolled Products: Production running as normal, with higher degree of manual operations
 - Extruded Solutions: Average value creation increased now to above 90% of normal levels. Still a high degree of workarounds and local variations from plant to plant
- Hydro has a robust cyber insurance policy in place with recognized insurers



Alunorte status

Status

- Alunorte, Paragominas and Albras running at 50%, as embargos on Alunorte production and DRS2 remain in force
- Ministerio Publico and Hydro with joint petition in federal court hearing on April 12 to lift production embargo
- · Petition currently under review by the court
- Water basin capacity increased by 350%, in process to expand water treatment capacity by 50%

Going forward

- Timing for ruling by federal court on joint petition to lift production embargo remains uncertain
- Remaining lifetime of DRS1 estimated to be 8-18 months, depending on Alunorte production volume. Alunorte working to lift DRS2 embargo in parallel
- Once the embargos are lifted, production is expected to reach 75-85% of nameplate capacity within two months
 - The timing of a return to full capacity is dependent on the commissioning process of DRS2 and the press filters, as well as planned installation of 9th press filter



Highly successful bond issue

EUR 800 million in total

- Placement of two tranches at attractive terms
 - EUR 500 million, 6-year, fixed rate bonds with a coupon of 1.125% p.a.
 - EUR 300 million, 10-year, fixed rate bonds with a coupon of 2.00% p.a.
- Proceeds intended for general corporate purposes
 - Including debt refinancing
- Application made for the bonds to be listed
 - At the Irish Stock Exchange (Euronext Dublin)



Extruded Solutions acquisitions

Strengthening position in building systems

- Acquisition of remaining 50 % of Technal Middle East (TME) in Bahrain from local partner Balexco
 - Established as a 50/50 JV in 2000
 - Agreed enterprise value for 50 % share EUR 35 million
 - Delivers tailor-made building systems solutions throughout the Middle East region
 - Transaction is expected to close during Q2 2019, pending regulatory approvals
- Acquisition of MBG in Germany
 - Powder coating company established in 1998
 - Close to Hydro's logistics center in Gerstungen and a key partner for Building Systems unit
 - Completes Hydro's range of aluminium construction services in the DACH region (Germany, Austria, Switzerland)



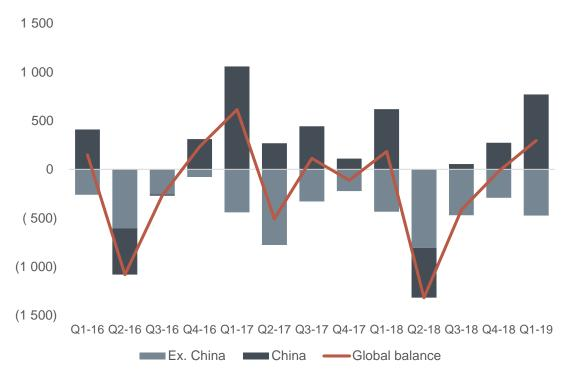
Market update Q12019

Operational and market update Q1 2019

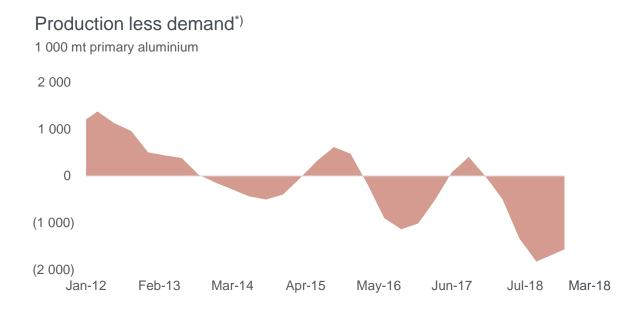
Global aluminium market in surplus in Q1 2019

Continued deficit in world outside China, surplus in China

Quarterly market balances, world ex. China and China







- ~0.3% demand growth Q1-19 vs Q1-18
 - ~ -0.2% China
 - ~0.8% World ex. China
- 2019 demand growth expected at 1-3%

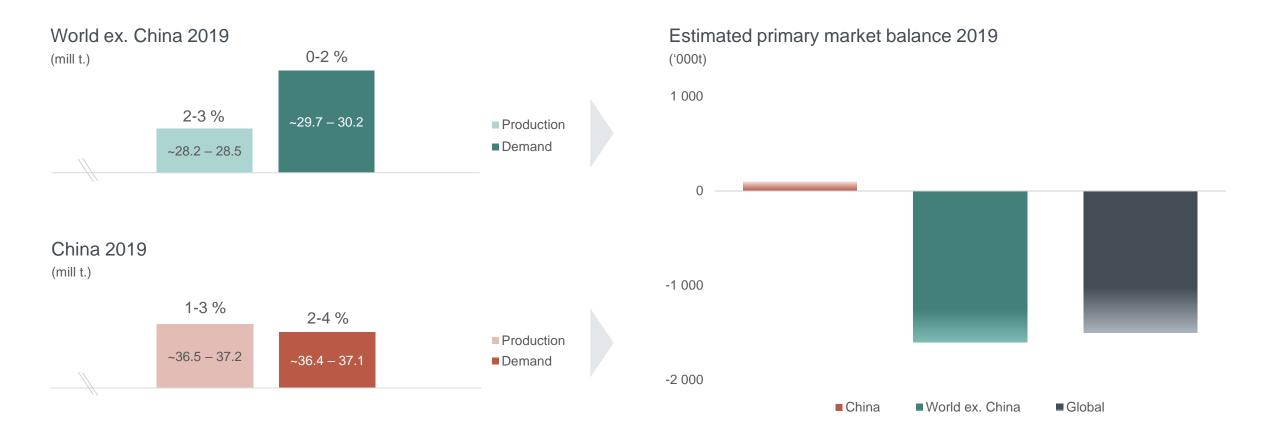


Hydro

Global market expected in deficit for 2019



China largely balanced, world outside China in deficit

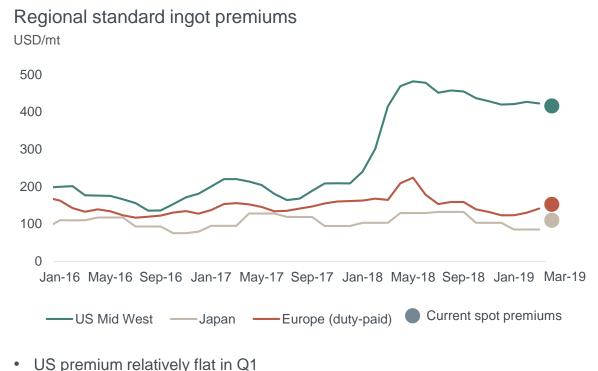


Aluminium prices range bound in Q1

SHFE trending upwards, European standard ingot premium improving



- LME mostly range bound around 1 850 -1 950 USD/t so far in 2019
- SHFE trending upwards, decreasing price differential between LME and SHFE



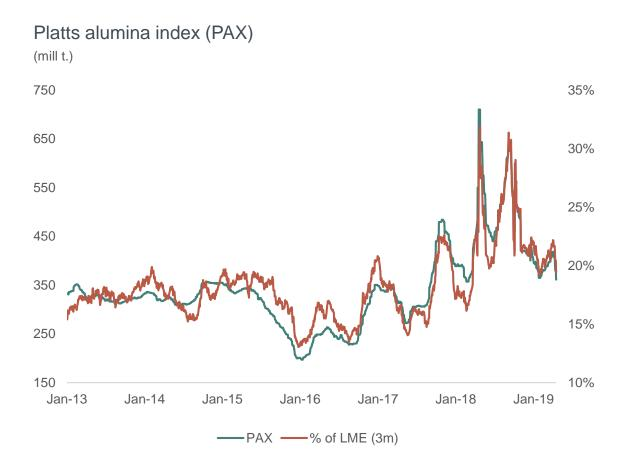
- European premium improving
- Japan quarterly premium lower in Q1, but increasing to 105 USD/t for Q2



Alumina prices more stable in Q1



Market remains tight outside China due to continued Alunorte 50% supply disruption

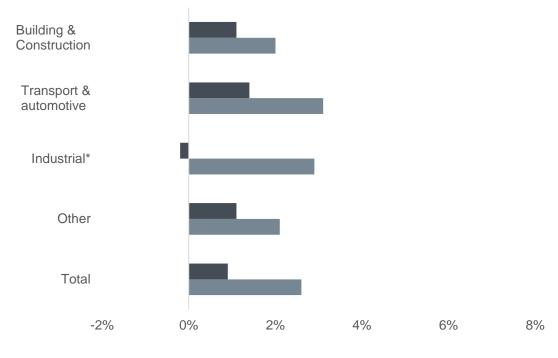


- Continued price volatility following uncertainty on alumina availability due to Alunorte curtailment
- Alumina market outside China largely balanced in Q1
- Limited Chinese alumina exports in Q1, arbitrage currently closed
- Alumina secured through Q2 2019 for Hydro's current primary production

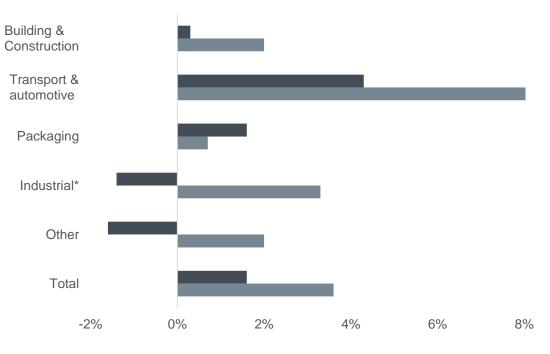
Downstream demand slowing in Europe, continued steady growth in North America



Extrusions – estimated market growth 2019 vs 2018 (%)



■ Europe ■ North America



Rolled products – estimated market growth 2019 vs 2018 (%)

■ Europe ■ North America

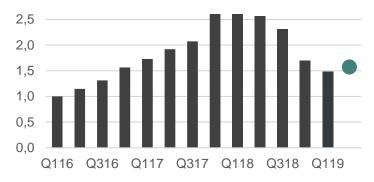
Raw material costs for the aluminium industry continue to trend downwards



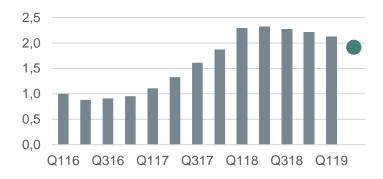
Petroleum coke FOB USG (indexed)



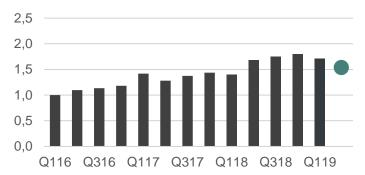
Caustic soda (indexed)



Pitch FOB USG (indexed)



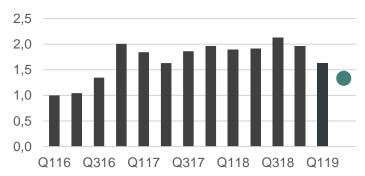
Fuel oil A1 (Indexed)



Alumina PAX index (indexed)



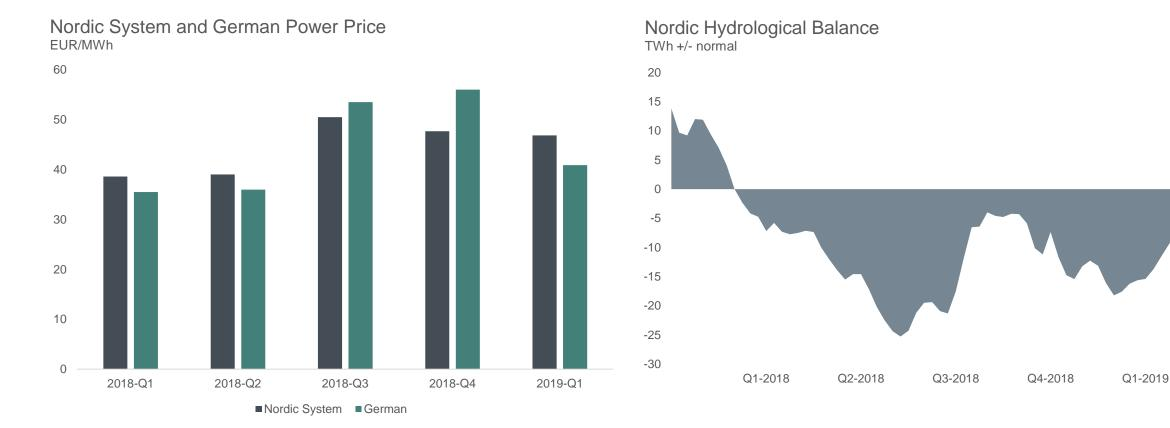
Steam coal (indexed)



Indication of current market prices

Higher power prices compared to last year on hydrological deficit and high CO₂ prices





Source Nordic Hydrological Balance: Wattsight, Hydrological normal based on historical data from 1967-2011 and covers Norway and Sweden (the Nordic countries with significant hydrology resources) Source Prices: NordPool (Nordic system price), Phelix (German price) The system price is the Nordic reference price for trading and clearing of most financial contracts.

Operational update Q1 2019

Operational and market update Q1 2019

	dete	0	0040*
Operational	ubdate	Q1	2019

770	1 100	703
468	455	361

nium, USD/mt	340	362	295

*) Further key financial and operational data will be released on June 5, together with the first quarter report

1) Includes external and internal sales from primary casthouse operations, remelters and third-party metal sources.

Bauxite & Alumina	Q1 2019	Q4 2018	Q1 2018
Alumina production, kmt	805	786	1277
Total alumina sales, kmt	1 423	1 983	2 071
Realized alumina price, USD/mt	373	463	371
Bauxite production, kmt	1 361	1 254	2 326

Primary Metal	Q1 2019	Q4 2018	Q1 2018
Primary aluminium production, kmt	485	490	514
Total sales, kmt	532	503	578
Realized LME price, USD/mt	1 912	2 041	2 140
Realized LME price, NOK/mt	16 292	17 038	16 929
Realized premium, USD/mt	340	362	295

Metal Markets	Q1 2019	Q4 2018	Q1 2018
Remelt production, kmt	131	135	150
Metal products sales, kmt 1)	681	682	745
Rolled Products	Q1 2019	Q4 2018	Q1 2018
External sales volumes, kmt	246	220	245
Extruded Solutions	Q1 2019	Q4 2018	Q1 2018
External sales volumes, kmt	333	318	362
Energy	Q1 2019	Q4 2018	Q1 2018
Power production, GWh	2 553	2 822	2 433
Net spot sales, GWh	770	1 166	763
Southwest Norway spot price (NO2), NOK/MWh	468	455	361





Next event

• The original Q1 2019 reporting date (April 30, 2019) has been delayed to June 5, 2019, due to the cyber attack impacting the availability of certain systems and data